

This infographic contains **key figures** from the 2023 Joint Report on Multilateral Development Banks' Climate Finance.

For purposes of greater transparency and consistency, 2023 figures report climate finance in all economies where the MDBs operate, with a breakdown by income level.

The report and infographic were prepared by the European Investment Bank, together with the African Development Bank, the Asian Infrastructure Investment Bank, the Council of Europe Development Bank the European Bank for Reconstruction and Development, the Inter-American Development Bank Group, the Islamic Development Bank, the New Development Bank and the World Bank Group.























EUROPEAN INVESTMENT BANK 98-100 BOULEVARD KONRAD ADENAUER L-2950 LUXEMBOURG

www.eib.org

Detailed information on MDBs' climate finance in 2023 is available at www.eib.org/mdbs-climate-finance



MDB CLIMATE FINANCE 2023 -

KEY FIGURES

In 2023, the multilateral development Banks (MDBs) listed below committed a total of \$ 74.686 billion to low- and middle-income economies, and \$ 50.283 billion to high-income economies.

CLIMATE FINANCE COMMITMENTS BY MDB

African Development Bank For low- and middle-income economies \$ 5 838 million For high-income economies \$ 11 million

Asian Development Bank

For low- and middle-income economies \$ 10 745 million For high-income economies \$ 1 million

Asian Infrastructure Investment Bank

For low- and middle-income economies \$ 3 230 million For high-income economies \$ 204 million

Council of Europe Development Bank

For low- and middle-income economies \$ 10 million For high-income economies \$ 954 million

European Bank for Reconstruction and Development

For low- and middle-income economies \$ 4 604 million For high-income economies \$ 2 860 million

European Investment Bank For low- and middle-income

economies \$ 3 963 million For high-income economies \$ 42 108 million

Inter-American Development Bank Group

For low- and middle-income economies \$ 5 870 million* For high-income economies \$ 1 677 million*

Islamic Development Bank

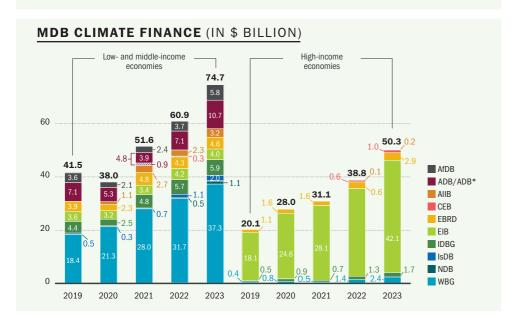
For low- and middle-income economies \$ 2 048 million For high-income economies \$ 50 million

New Development Bank For low- and middle-income economies \$ 1 107 million For high-income economies

World Bank Group

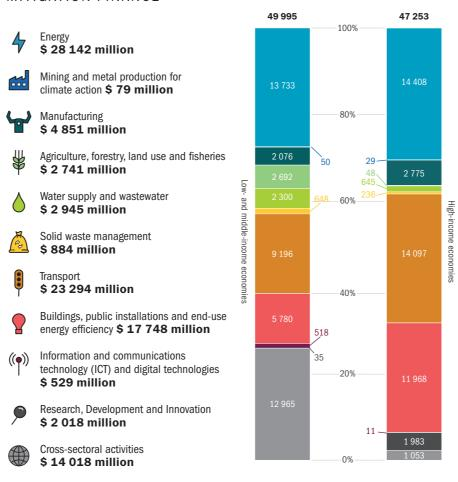
For low- and middle-income economies \$ 37 284 million* For high-income economies \$ 2 417 million*

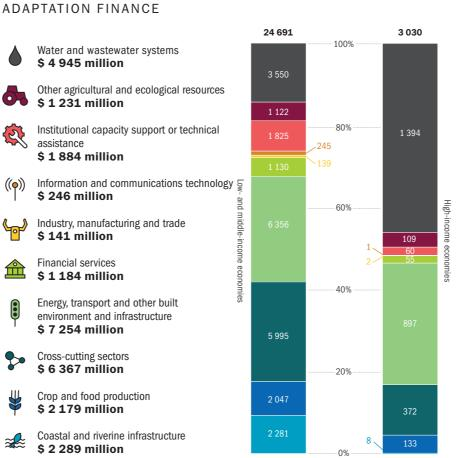
* IDBG in LMIC: \$5 870 million (IDB: 4,762; IDB Invest: 1,085; IDB Lab: 23) IDBG in HIC: \$1 677 million (IDB: 1,301; IDB Invest: 373; IDB Lab: 3) WBG in LMIC: \$ 37,284 million (IBRD/IDA: 29,688; IFC: 6,065; MIGA: 1,531) WBG in HIC: \$ 2 417 million (IBRD/IDA: 853; IFC: 1,563; MIGA: N/A)



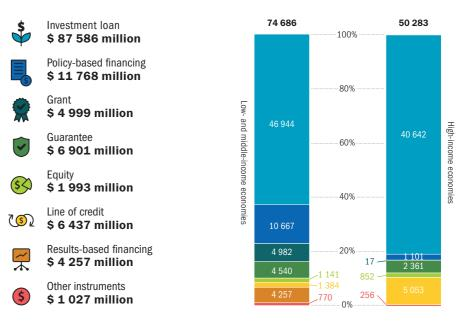
CLIMATE FINANCE COMMITMENTS BY ACTIVITY (IN \$ MILLION)

MITIGATION FINANCE





TOTAL MDB CLIMATE FINANCE BY INSTRUMENT (IN \$ MILLION)



TOTAL MDB CLIMATE FINANCE BY REGION (IN \$ MILLION)

